









Ģ



AND A













Our Corporate Family of Companies



Founded in 1946, Buyers Products is a fully integrated manufacturer and supplier of products for the mobile equipment industry. Multiple manufacturing capabilities include forging, stamping, laser cutting, CNC machining, robotic welding, rotational molding, powder coating and assembly.





Product lines include towing products, toolboxes, truck and trailer hardware, rubber and polymer products, dump body hardware, cables and control systems, hydraulics, pneumatics, driveline components, lights, mudflaps, snowplows, salt spreaders and snow & ice control products.



B C 1946 Buyers Products Company founded

by Sam Ruven

and Bessie Kleinman as a distributor

of driveline

components.

Our

History

Buyers A)

Buyers continued to grow its product offerings and build valued relationships with customers and suppliers. Increased demand for products led to the pursuit of supply chain manufacturing solutions.

litteom

1992 Buyers acquired Trailer Components Manufacturing (Tracom) for CNC precision machining and tooling, as well as state-of-the-art welding.

Buyers

П

2002 Buyers moved its corporate headquarters to a brand new 235,000 sq. ft. state-of-the-art office and distribution center

Romo*rech*

2004 Buyers acquired Romotech in New Paris, Indiana. Our Ferry Industries Rotospeed molding machines are used to manufacture our poly salt spreaders.

manufacturing the SnowDogg stainless steel snowplow at our Mentor, Ohio facility. Boomerang 🕇

2009 Buyers began our operations at Boomerang Rubber, in Botkins, Ohio wheel chocks and other rubber truck and trailer accessories.

Buyers 2013

SnowDog 2007 Buyers began

Buyers acquired an additional 500,000 sq.ft. manufacturing facility in Mentor, Ohio allowing for expansion of our aluminum and stainless steel manufacturing.





MUNICIPAL DUMP SPREAD (CONVEYOR)	
TAILGATE	
ELECTRIC DRIVE	Page 12-21
GAS DRIVE	Page 22
MID-SIZE GAS/ELECTRIC/H DRIVE (CONVEYOR)	
MUNICIPAL GAS/ELECTRIC/ DRIVE (CONVEYOR)	
MUNICIPAL HYDRAULIC DR (AUGER)	
MUNICIPAL HYDRAULIC DR (CONVEYOR)	
MUNICIPAL ELECTRIC DRIV (CONVEYOR)	
UNDER TAILGATE	Page 29-31
LIQUID SPRAY SYSTEMS	Page 32-33
ANTI-ICE SYSTEMS	Page 34-35
REPLACEMENT TAILGATE	Page 36
WALK BEHINDS	Page 37
ACCESSORIES	Page 38-39
SPECIFICATION CHART	Page 40-42

HEAVY-DUTY UNDER TAILGATE SPREADER

pg. 29



REPLACEMENT TAILGATE SPREADER

Fits 1-Ton/Super-Duty Dump Bodies pg. 36



NEW PRODUCTS:

MUNICIPAL DUMP SPREADERS

Combines dump body & conveyor spreader for year-round function

pg. 4-5



SHPE2500 SERIES SPREADERS

2.5 cu.yd. spreader with auger or chain drive



MUNICIPAL ELECTRIC SPREADERS

6 – 8 cu.yd. electric chain conveyor pg. 28



ANTI-ICE SYSTEMS

Multiple configurations available pg. 34





Municipal Dump Spreaders (MDS Series)

Combines dump body & conveyor spreader for year-round function

Spread Material: bulk salt, salt & sand mix **Feed Mechanism:** 30.25" wide conveyor with 1/2" bars on every link **Power Source:** hydraulic

- 304 stainless steel construction.
- 9' 15' lengths
- Removable conveyor cover
- Patented twin cylinder tailgate latch
- See additional specs and individual part number on page 40

Available Options:

- Cab shield
- Ladder
- Top Screens
- Electric Tarp
- Under chain floor pan
- Pre-wet
- Anti-ice
- Central hydraulics





designed with a 3-stage, double-acting, front trunnion-mounted hoist



30.25" wide conveyor with 1/2" bars



"hex flow" spinner assembly for optimal spread pattern



unique, roll-formed sides and cross memberless floor design





TGSUV1B Residential Use

SUV, 1/2-ton, 3/4-ton & 1-ton trucks Spread Material: bagged #1 rock salt Feed Mechanism: manual open/close gate w/gravity feed

Power Source: electric

- Capacity: 4.4 cu. ft.
- Poly hopper, powder-coated steel frame
- Material spread up to 14'
- 1/8 HP, 12 VDC motor with auxiliary plug adapter
- Mounting hardware for 1-1/4" and 2" receiver hitches
- See additional specs on page 40

TGSUVPROA Light Commercial Use

SUV, 1/2-ton, 3/4-ton & 1-ton trucks

Spread Material: bagged #1 rock salt **Feed Mechanism:** gravity feed w/vertical 12 VDC auger assist **Power Source:** electric

- Capacity: 4.4 cu. ft.
- Poly hopper, powder-coated steel frame
- Material spread up to 30'
- 1/2 HP, 12 VDC motor with variable speed controller

3011864 - Variable Speed Controller

- Mounting hardware for 2" receiver hitches
- Prewired for optional vibrator kit (3008241)
- See additional specs on page 40



3001152 - Auxiliary Plug Adapter with on-off switch for TGSUV1B





SUV, 1/2-ton, 3/4-ton & 1-ton trucks **Spread Material:** ice melt, bagged salt **Feed Mechanism:** horizontal auger feed

- Power Source: electric
- Capacity: 3 cu. ft.

-14

SaltDog

, Buyers

- Poly hopper, powder-coated steel frame
- Material spread up to 30'
- 1/3 HP, 12 VDC dual shaft gear motor
- Mounting hardware for 2" receiver hitches
- Prewired for optional vibrator kit (3028195)
- See additional specs on page 40



TGS02

3011864 - Variable Speed Controller



TGS01B

TAILGATE

1/2-ton, 3/4-ton & 1-ton trucks

Spread Material: bagged #1 rock salt Feed Mechanism: gravity feed w/vertical 12 VDC auger assist **Power Source:** electric

- Capacity: 8 cu. ft.
- · Poly hopper, powder-coated steel frame
- Material spread up to 30'
- 12 VDC motor
- Prewired for optional vibrator kit (3008241)
- Mount directly to step bumper (standard)
- See additional specs on page 40

Options:

- Mount using optional receiver mount for a 2" receiver tube (0207005)
- Mount using the optional Wintergate Spreader Mount, allowing full bed access (025000A)
- Optional auger for finer material (3016232)

TGS05B

1/2-ton. 3/4-ton & 1-ton trucks

Spread Material: bagged #1 rock salt Feed Mechanism: gravity feed w/vertical 12 VDC auger assist

- Power Source: electric • Capacity: 10.79 cu. ft.
- · Low-profile poly hopper, powder-coated steel frame · Material spread up to 30'
- 12 VDC motor
- Prewired for optional vibrator kit (3008241)
- Mount directly to step bumper (standard)
- · See additional specs on page 40

Options:

- Mount using optional receiver mount for a 2" receiver tube (0207005)
- Mount using the optional Wintergate Spreader Mount, allowing full bed access (025000A)
- Optional auger for finer material (3016231)



1/2-ton, 3/4-ton & 1-ton trucks

Spread Material: bagged #1 rock salt

Feed Mechanism: manual open/close gate with gravity feed

- Power Source: electric
- Capacity: 10 cu. ft.
- Poly hopper, powder-coated steel frame
- Material spread up to 30'
- 12 VDC motor housed in a sealed chamber
- Mounts to any 2" hitch receiver (includes universal stake pocket attachment)
- Includes 80 lb. vibrator installed
- See additional specs on page 40



TGS06

US



3011864 - Variable Speed Controller



TAILGATE

1/2-ton and 3/4-ton trucks

Spread Material: bulk salt, salt & sand mix **Feed Mechanism:** horizontal auger feed mechanism with stainless steel trough **Power Source:** electric

- Capacity: 8 cu. ft.
- Poly hopper, powder-coated steel frame
- Material spread up to 30'
- 1/2 HP, 12 VDC dual shaft gear motor
- Requires optional vibrator for salt/sand mix (3020340)
- Mounts on 2" Class 4 receiver with horizontal and vertical adjustments to rest on step bumper

• See additional specs on page 40 patented





TGS03

Available with Red or Yellow Hopper



TGS03 Horizontal Auger with Stainless Steel Trough



Prewired for Optional Vibrator Kit Shown Installed (3020340)







3011864 - Variable Speed Controller



10

3/4-ton and 1-ton trucks

Spread Material: bulk salt, salt & sand mix **Feed Mechanism:** horizontal auger feed mechanism with stainless steel trough

Power Source: electric

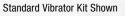
- Capacity: 11 cu. ft.
- Poly hopper, powder-coated steel frame
- · Material spread up to 30'
- 1/2 HP, 12 VDC dual shaft gear motor
- Includes 200 lb. concealed vibrator
- Dual action lid

I.S.

- . Mounts on 2" Class 4 receiver with horizontal and vertical adjustments to rest on step bumper
- See additional specs on page 40

patented







TGS07 Horizontal Auger with Stainless Steel Trough





Available with Red or Yellow Hopper





3011864 - Variable Speed Controller

TGS07



SHPE0750 Series

1/2-ton, 3/4-ton Trucks & Utility Vehicles Spread Material: bulk salt, salt & sand mix Feed Mechanism: 2-1/2" stainless steel auger and trough **Power Source:** electric • Capacity: 0.75 cu. yds.

- Double-wall poly-molded hopper
- Material spread up to 30'
- Two 12 VDC direct drive gear motors (1/2 HP for auger, 1/4 HP for spinner)
- Spinner assembly can be easily removed for cleaning and storage
- Includes 200 lb. vibrator, top screen, tarp, tie-downs, remote auger bearing grease kit
- See additional specs on page 40

patent pending





Features high flow chute with larger 14" spinner, open trough, and NEW stainless steel spinner shield



SHPE1000 Series

1/4-ton, 1/2-ton, 3/4-ton Trucks **Spread Material:** bulk salt, salt & sand mix **Feed Mechanism:** 2-1/2" stainless steel auger and trough

- Power Source: electric
- Capacity: 1.00 cu. yds
- Double-wall poly-molded hopper
- Material spread up to 30'
- Two 12 VDC direct drive gear motors (1/2 HP for auger, 1/4 HP for spinner)
- Spinner assembly can be easily removed for cleaning and storage
- Includes 200 lb. vibrator, top screen, tarp, tie-downs, remote auger bearing grease kit
- See additional specs on page 40

patent pending



Features high flow chute with larger 14" spinner, open trough, and NEW stainless steel spinner shield





SHPE1500 Series

3/4-ton and 1-ton Trucks

Spread Material: bulk salt, salt & sand mix **Feed Mechanism:** 2-1/2" stainless steel auger and trough **Power Source:** electric

• Capacity: 1.5 cu. yds.

ELECTRIC DRIVE

- Double-wall poly-molded hopper
- Material spread up to 30'
- Two 12 VDC direct drive gear motors (1/2 HP for auger, 1/4 HP for spinner)
- Spinner assembly can be easily removed for cleaning and storage
- Includes 200 lb. vibrator, top screen, tarp, tie-downs, remote auger bearing grease kit
- See additional specs on page 40
- patent pending

Not recommended for highway use







Features high flow chute with larger 14" spinner, open trough, and NEW stainless steel spinner shield



SHPE2000 Series

3/4-ton and 1-ton Trucks

Spread Material: bulk salt, salt & sand mix Feed Mechanism: 2-1/2" stainless steel auger and trough

- **Power Source:** electric
- Capacity: 2.00 cu. yds
- Double-wall poly-molded hopper
- Material spread up to 30'
- Two 12 VDC direct drive gear motors (1/2 HP for auger, 1/4 HP for spinner)
- Spinner assembly can be easily removed for cleaning and storage
- Includes 200 lb. vibrator, top screen, tarp, tie-downs, remote auger bearing grease kit
- See additional specs on page 40

patent pending

Not recommended for highway use



Features high flow chute with larger 14" spinner, open trough, and NEW stainless steel spinner shield









THE ALL NEW

SHPE2500 - 2.5cu.yd. Electric Auger Spreader

Minimum GVW of 13,000 lbs.

Spread Material: bulk salt, salt & sand mix **Feed Mechanism:** 5-1/4" full length steel variable pitch auger, stainless steel trough

Power Source: electric

- Capacity: 2.50 cu. yds. (8')
- Poly-molded double wall hopper
- Material spread up to 30'
- Two 12 VDC direct drive motors (3/4 HP for auger, 1/2 HP for spinner)
- Spinner assembly includes a new side-swing feature for easy cleaning, storage and bulk unloading
- Chute adjusts to 3 positions
- Includes Top screen, stainless steel inverted V, vinyl tarp with tie-down kit, 12 VDC 200 lb. vibrator
- See additional specs on page 40

patent pending Not recommended for highway use



5-1/4" full length steel variable pitch auger with stainless steel trough



Variable Speed Controller

THE ALL NEW SHPE2500CH - 2.5cu.yd. Electric Chain Conveyor Spreader

Minimum GVW of 13,000 lbs.

Spread Material: bulk salt, salt & sand mix Feed Mechanism: 12" wide all steel pintle chain conveyor,

stainless steel trough

- Power Source: electric
- Capacity: 2.50 cu. yds. (8')
 Poly-molded double wall hopper
- Poly-molded double wall nopp
- Material spread up to 30'
- Two 12 VDC direct drive motors (3/4 HP gear motor, 1/2 HP for spinner)
- Spinner assembly includes a new side-swing feature for easy cleaning, storage and bulk unloading
- · Chute adjusts to 3 positions
- . Includes Top screen, stainless steel inverted V, vinyl tarp with tie-down kit, 12 VDC 200 lb. vibrator
- See additional specs on page 40
- patent pending



12" wide all steel pintle chain conveyor with stainless steel trough



The fitted tarp has integral stretch cords with no "loose" parts to allow for fast installation.



Swing-away chute for bulk unloading



High flow chute with 14" spinner, open trough, and shield

17



1400701SS - 1.5cu.yd. Electric

3/4-ton and 1-ton pickup, flatbed or dump truck

Spread Material: bulk salt, salt & sand mix Feed Mechanism: 12" wide all steel pintle chain conveyor Power Source: electric

- Capacity: 1.5 cu. yds. (6')
- 304 stainless steel hopper
- Material spread up to 30'
- Two 12 VDC direct drive motors (3/4 HP for auger, 1/2 HP for spinner)
- · Feedgate: Lever operated with friction lock for accurate adjustment
- Chute Assembly: Six-fin 14" polymer disc, Chute adjusts 11.5"
- Includes top screen, stainless steel inverted V, hold-down kit
- See additional specs on page 40

1400601SS - 2.0cu.yd. Electric

3/4-ton and 1-ton pickup, flatbed or dump truck

Spread Material: bulk salt, salt & sand mix **Feed Mechanism:** 12" wide all steel pintle chain conveyor

- Power Source: electric
- Capacity: 2.0 cu. yds. (8')
- 304 stainless steel hopper
- Material spread up to 30'
- Two 12 VDC direct drive motors (3/4 HP for auger, 1/2 HP for spinner)
- Feedgate: Lever operated with friction lock for accurate adjustment
- Chute Assembly: Six-fin 14" polymer disc, Chute adjusts 11.5"
- Includes top screen, stainless steel inverted V, hold-down kit
- See additional specs on page 40



SHPE3000 - 3.0cu.yd. Electric **Auger Spreader**

Minimum GVW of 13,000 lbs.

Spread Material: bulk salt, salt & sand mix Feed Mechanism: 6" steel auger, stainless steel trough

Power Source: electric

- Capacity: 3 cu. yds. (8' 6")
- Double-wall poly-molded hopper
- · Material spread up to 30'
- Two 12 VDC direct drive motors (3/4 HP for auger, 1/2 HP for spinner)
- · Spinner assembly can be easily removed for cleaning and storage
- Chute adjusts 12"
- · Double Doors: Interlocking gutter system and double-door lid channels water away
- · Includes top screen, stainless steel inverted V, spreader tie-down kit, hinged poly lids, 12 VDC 400 lb. vibrator
- See additional specs on page 40

patent pending Not recommended for highway use

SHPE3000CH -3.0cu.yd. Electric **Chain Conveyor Spreader**

Minimum GVW of 13,000 lbs.

Spread Material: bulk salt, salt & sand mix Feed Mechanism: 12" wide all steel pintle chain conveyor

Power Source: electric

- Capacity: 3 cu. yds. (8' 6")
- Double-wall poly-molded hopper
- · Material spread up to 30'
- Two 12 VDC direct drive motors (3/4 HP for auger, 1/2 HP for spinner)
- Spinner assembly can be easily removed for cleaning and storage
- · Chute adjusts 12"
- · Double Doors: Interlocking gutter system and double-door lid channels water away
- Includes top screen, stainless steel inverted V, spreader tie-down kit, hinged poly lids
- See additional specs on page 40 patent pending






SHPE4000

Minimum GVW of 17,500 lbs.

Spread Material: bulk salt, salt & sand mix Feed Mechanism: 5-1/2" steel auger, stainless steel trough

- **Power Source:** electric

- Capacity: 4.0 cu. yds. (8' 4")
 Poly-molded hopper with stainless steel frame
 Material spread up to 30'
 Two 12 VDC direct drive motors (3/4 HP for auger, 1/2 HP for spinner)
 Spinner assembly can be easily removed for cleaning and storage
- Includes two top screens, stainless steel inverted V, vinyl tarp with tie-down kit, (2) 12 VDC 400 lb. vibrators
- See additional specs on page 40 Not recommended for highway use





SHPE6000

Minimum GVW of 26,000 lbs.

Spread Material: bulk salt, salt & sand mix Feed Mechanism: 5-1/2" steel auger, stainless steel trough

Power Source: electric

- Capacity: 6.0 cu. yds. (10' 7")
 Poly-molded hopper with stainless steel frame
 Material spread up to 30'
- Two 12 VDC direct drive motors (3/4 HP for auger, 1/2 HP for spinner).
 Weighs 1,000 lbs. less compared to steel/stainless steel

- Spinner assembly can be easily removed for cleaning and storage
 Includes two top screens, stainless steel inverted V, 12 VDC 900 lb. vibrator
- Optional tarp kit (3021928) available

• See additional specs on page 40

Not recommended for highway use





V-Box Slide-In

3/4-ton and 1-ton pickup, flatbed or dump truck

Spread Material: bulk salt, bulk sand, salt & sand mix **Feed Mechanism:** 12" wide all steel pintle chain conveyor **Power Source:** gasoline

- 304 Stainless Steel
- Capacity/Material: 1400200SS/1400250SS*: 1.5 cu. yds. (6') Stainless Steel, 1400050/1400100*: 2 cu. yds. (8') Steel 1400050SS/1400100SS*: 2 cu. yds. (8') Stainless Steel, 1400400/1400450*: 2 cu. yds. (8') Polymer 1400300SS/1400350SS*: 2.5 cu. yds. (10') Stainless Steel
- Material spread up to to 30'
- 10.5 HP Briggs & Stratton Intek industrial/commercial gasoline engine with battery
- 12 VDC electric clutch has a three position momentary in-cab switch
- Conveyor: 12" wide all steel pintle chain. Heavy-duty drive shaft with heavy-duty 1-1/8" sealed bearings. Idler shaft with sprocket has heavy-duty 1" diameter sealed bearings
- Conveyor Gear Case: Gear ratio is 20:1 with 1" input shaft and 1-1/8 output shaft on tapered roller bearings.
- Feedgate: Lever operated with friction lock for accurate adjustment.
- · Includes top screens, stainless steel adjustable inverted V
- · See additional specs and individual part numbers on page 40
- * Indicates extended chute models







3010390 Controller for gasoline powered spreaders

22

2.5 – 3.0cu.yd. Gasoline, Electric, or Hydraulic Mid-Size Spreader

Minimum GVW of 13,000 lbs.

(see www.snowdogg.com for specs by model number)

Spread Material: bulk salt, bulk sand, salt & sand mix

Feed Mechanism: 14-1/2" wide conveyor chain with 1/4" crossbars

Power Source: gasoline, electric, or hydraulic

- Capacity: 2.5 cu. yds. (8'), 2.75 cu. yds. (9'), 3.0 cu. yds. (10')
- 304 stainless steel hopper
- Adjustable Feedgate
- Available with 10-1/2 HP gas engine, 2 independent electric motors, or 2 independent hydraulic motors
- 2 Hinged top screens, 1/4" bars
- Inverted V, installed
- · Spinner chute has two adjustable internal baffles
- Bolt-on spinner housing
- 18" Poly spinner disc
- · See additional specs and individual part numbers on page 41

304SS

T - Men



Optional Hydraulic Proportional Spreader Control Kit w/ Garmin[®] GPS Ground Speed Antenna (HV1030EPG)

1400465SSE

SoltDog



 3016934 Controller
 3010390 Controller

 for electric powered spreaders
 for gasoline powered spreaders

23



3.5 – 5cu.yd. Gasoline, Electric, or Hydraulic Municipal Spreaders

Minimum GVW of 17,500 lbs.

(see www.snowdogg.com for specs by model number)

Spread Material: bulk salt, bulk sand, salt & sand mix

Feed Mechanism: 14-1/2" wide conveyor chain with 1/4" crossbars

Power Source: gasoline, electric, or hydraulic

- Capacity: 3.5 cu. yds. (8'), 4.0 cu. yds. (9'), 4.5 cu. yds. (10'), 5.0 cu. yds. (9'), 5.0 cu. yds. (10')
- 304 stainless steel hopper
- Adjustable Feedgate
- Available with 10-1/2 HP gas engine, 2 independent electric motors, or 2 independent hydraulic motors
- 4 Hinged top screens, 1/4" bars
- Inverted V, installed
- Spinner chute has two adjustable internal baffles
- Bolt-on spinner housing
- 18" Poly spinner disc (electric models), 18" Poly spinner disc (on gas and hydraulic models)
- See additional specs and individual part number on page 41



Optional LS1 Liquid Spray System (fits 3 - 4.5 cu. yds.)

Optional Cab Guard (1497051)



Optional Electric-Hydraulic Proportional Spreader Control Kit w/ Garmin® GPS Ground Speed Antenna (HV1030EPG)



7 – 10cu.yd. Hydraulic Auger Municipal Spreaders

Minimum GVW 33,000 lbs.

(see www.snowdogg.com for specs by model number)

Spread Material: bulk salt

Feed Mechanism: 7" diameter, variable-pitch hard faced auger

Power Source: hydraulic

- Capacity: 7.0 cu. yds. (10'), 8.0 cu. yds. (11'), 9.0 cu. yds. (12'), 10.0 cu. yds. (14')
- 304 Stainless Steel Hopper
- · Material spread up to 45'
- Two independent, direct-drive hydraulic motors
- Adjustable height spinner chute
- 3/8" heavy-duty hinged top screens with 4" peak
- 18" poly spinner disc
- · See additional specs and individual part number on page 41

Additional sizes/configurations available. Call for quote.



7" Hard Faced Auger

High Torque Auger Motor

2" Auger Bearing



Optional Rubber Side Deflectors Part No. 1492144





6 – 16cu.yd. Hydraulic Chain Conveyor Municipal Spreaders

Minimum GVW Chassis 26,000 lbs. – 66,000 lbs. (see www.snowdogg.com for specs by model number) Spread Material: bulk salt, bulk sand, salt & sand mix Feed Mechanism: 24" wide conveyor with 3/8" bars Power Source: hydraulic

- Capacity: 6 cu. yds. (9'); 7, 8, 9 cu. yds. (10'); 10, 11, 13 cu. yds. (12'); 12, 13, 14 cu. yds. (14')
- 304 stainless steel hopper
- Material spread up to 40'
- Adjustable feedgate
- 24" wide conveyor with 3/8" bars
- Two independent direct drive hydraulic motors
- Choice of three gear box ratios: 50:1, 25:1 or 6:1
- Hinged top screens, 3/8" bars on 2-1/2" openings
- Inverted V, adjustable
- 2" drive shaft and bearings with 8-tooth sprockets
- 1-1/2" spring loaded idler shaft and bearings with 8-tooth sprockets
- Quick release hinged chute (no tools needed)
- 20" Poly spinner disc (stainless steel available)
- · See additional specs and individual part number on page 41

Additional sizes/configurations available. Call for quote.

Shown with optional 8891167 Lightbar and LS4 Liquid Spray System





HV1030EPG Hydraulic Spreader Control Kit, 40GPM

Garmin[™] GPS Unit w/ Converter GPS1

Harness, (2) LED Load Equalizers & Lightbar)

THE ALL NEW



Minimum GVW 33,000 lbs.

(see www.snowdogg.com for specs by model number)

Spread Material: bulk salt, salt & sand mix

Feed Mechanism: 24" wide conveyor with 3/8" bars

Power Source: electric

- Capacity: 6.0 cu. yds. (10'), 8.0 cu. yds. (12')
- 304 Stainless steel construction
- Material spread up to 40'
- Adjustable feedgate
- (2) Independent 12V Electric gear motors w/Cab controller
- Hinged top screens
- Adjustable, inverted V
- Quick release hinged chute

304S

- 20" Poly spinner disc
- · See additional specs and individual part number on page 42

1490757SSE shown with optional spreader stand, lightbar, & Liquid Spray System



the set of

SaltDoa

THE ALL NEW

Heavy-Duty 9" dia. Auger Under Tailgate Spreader

96" wide Dump Bodies

Spread Material: bulk salt, salt & sand mix, 3/8" gravel **Feed Mechanism:** 9" Auger with 3/8" flighting

Power Source: hydraulic

- Stainless steel
- Material spread up to 40'
- Direct coupled, hydraulic drive auger
- Reversible driver or passenger side discharge
- Material can be discharged to either side. DS for spinner, PS for optional berm chute
- Hinged full-length trough for easy clean out
- HD 9" diameter auger with 3/8" flighting, includes auger screen
- 18" poly spinner
- 0.25" Thick side plates
- Anti-flow plate
- Hydraulic safety lockout system
- Optional berm chute kit (92451SS)
- · See additional specs and individual part number on page 42




Heavy Duty 9" Dia. Auger



92451SS Optional Bern Chute



UTS Auger Screen







Under Tailgate Spreaders - Hydraulic Models

96" wide Dump Bodies

Spread Material: bulk salt, salt & sand mix

Feed Mechanism: 6" Auger with 3/8" flighting

Power Source: hydraulic

- Stainless steel or orange powder-coated carbon steel
- Material spread up to 40'
- Hydraulic power drives auger and spinner
- Standard discharge or left discharge
- 10-gauge trough has 3-point hinged bottom cover for easy access to entire auger assembly and one-person cleanout
- 6" auger with 3/8" flighting, includes auger screen
- 18" poly spinner
- Sealed, self-aligning 1-1/4" diameter bearing with grease fitting
- Low-speed, high-torque orbital motors
- Hydraulic safety lockout system.
- Optional hard face flighting available
- Optional powder coated spill shields (924F0106PR)
- Optional stainless steel spill shields (924F0106SSPR)
- · See additional specs and individual part number on page 42





Under Tailgate Spreaders - Electric Models

96" wide Dump Bodies (for trucks without central hydraulics) Spread Material: bulk salt, salt & sand mix

Feed Mechanism: 6" Auger with 3/8" flighting

Power Source: electric

- 304 stainless steel
- · Material spread up to 25'
- Two 12 VDC direct drive motors (3/4 HP for auger, 1/2 HP for spinner)
- · Standard discharge or center discharge
- 14" poly spinner and stainless steel dump body mounting plates
- 10-gauge trough has 3-point hinged bottom cover for easy access to entire auger assembly and one-person cleanout
- 6" auger with 3/8" flighting, includes auger screen
- Sealed, self-aligning 1-1/4" diameter bearings with grease fittings
- Optional stainless steel spill shields (924F0106SSPR)
- · See additional specs and individual part number on page 42
- Not recommended for highway use





Liquid Spray Systems

Features

- 12 VDC, 3 GPM/45 PSI electric diaphragm pump
- Hydraulic Drive: 4.5 GPM @ 1,750 RPM (150 PSI) with Proportioning Valve, Bronze pump, bronze gears, stainless steel shaft
- 30-gallon polymer reservoir (48"L x 13"W x 14"T), LS1 & LS3
- 30-gallon polymer reservoir (24"L x 19"W x 22"T), LS9 & LS9H
- 55-gallon polymer reservoir (34"L x 23"W x 26"T)
- 105-gallon polymer reservoir (69"L x 20"W x 25"T)
- 120-gallon polymer reservoir (60"L x 12"W x 43"T)
- 160-gallon polymer reservoir (92""L x 26"W x 27"T)
- 400-gallon polymer reservoir (151"L x 28"W x 33"T)
- Low Pressure empty tank light/buzzer indicator
- In-cab variable speed pump control (electric models)
- Adjustable Hydraulic proportioning valve (hydraulic models)
- Systems include tank, pump, cab controller, hoses, fittings, ball valve, filter, wiring, connectors, stainless steel brackets and tie-downs
- Enclosed pump system for corrosion resistance
- 304 stainless steel mounts

Benefits

· Easy to use and maintain

LS4 & LS5 (105 gal. poly reservoir)



Provides more efficient salt distribution with fewer applications required

· Speeds the melting process & works at lower temperatures than salt

Residual material on the pavement lasts longer

LS4T (tailgate mount 105 gal. poly reservoir)



LS1 & LS3 (55 gal. poly reservoir)

LS6 (30 gal. poly reservoir)



LS7 & LS8 (30 gal. poly reservoir)



LS9 (30 gal. poly reservoir)



LS10 (two, 400 gal. poly reservoirs)



LS11 (two, 160 gal. poly reservoirs)



LS12 (120 gal. poly reservoir)



Liquid Spray Systems, continued

PART NO.	DESCRIPTION	FITS
LS1	12 VDC, Cab Control, 55 Gal. Poly Reservoir, V-Box Mount	4 cu. yd. +
LS2	12 VDC, Cab Control, Reservoir Excluded, V-Box Mount	Universal
LS3	12 VDC, Cab Control, Two 55 Gal. Poly Reservoirs, V-Box Mount	4 cu. yd. +
LS4	12 VDC, Cab Control, 105 Gal. Poly Reservoir, V-Box Mount	3.5 & 6 cu. yd. +
LS4H	Hydraulic, Cab Control, 105 Gal. Poly Reservoir, V-Box Mount	3.5 & 6 cu. yd. +
LS4T	12 VDC, Tailgate Mount, Cab Control, 105 Gal. Poly Reservoir	24" + tall tailgates
LS4TH	Hydraulic, Tailgate Mount, Cab Control, 105 Gal. Poly Reservoir	24" + tall tailgates
LS5	12 VDC, Cab Control, Two 105 Gal. Poly Reservoirs, V-Box Mount	3.5 & 7 cu. yd. +
LS5H	Hydraulic, Cab Control, Two 105 Gal. Poly Reservoirs, V-Box Mount	3.5 & 7 cu. yd. +
LS6	12 VDC, Cab Control, 30 Gal. Poly Reservoir, V-Box Mount	SHPE1500 & SHPE2000 Series
LS6H	Hydraulic, Cab Control, 30 Gal. Poly Reservoir, V-Box Mount	SHPE1500 & SHPE2000 Series
LS7	12 VDC, Cab Control, 30 Gal. Poly Reservoir, V-Box Mount	1400 Series
LS7H	Hydraulic, Cab Control, 30 Gal. Poly Reservoir, V-Box Mount	1400 Series
LS8	12 VDC, Cab Control, Two 30 Gal. Poly Reservoir, V-Box Mount	1400 Series
LS8H	Hydraulic, Cab Control, Two 30 Gal. Poly Reservoir, V-Box Mount	1400 Series
LS9	12 VDC, Cab Control, 30 Gal. Poly Reservoir, Frame Mount	Universal Truck Frame
LS9H	Hydraulic, Cab Control, 30 Gal. Poly Reservoir, Frame Mount	Universal Truck Frame
LS10	12 VDC, Cab Control, Two 400 Gal. Poly Reservoir, V-Box Mount	12' – 16' Spreaders
LS10H	Hydraulic, Cab Control, Two 400 Gal. Poly Reservoir, V-Box Mount	12' – 16' Spreaders
LS11	12 VDC, Cab Control, Two 160 Gal., Poly Reservoirs, MDS Mount	MDS Series
LS11H	Hydraulic, Cab Control, Two 160 Gal., Poly Reservoirs, MDS Mount	MDS Series
LS12	12 VDC, Cab Control, Two 160 Gal., Poly Reservoirs, Between Cab & Body, Universal	Between Cab & Body
LS12H	Hydraulic, Cab Control, Two 160 Gal., Poly Reservoirs, Between Cab & Body, Universal	Between Cab & Body
LS102	Enclosure Assembly, Electric, 3.0 GPM w/ Cab Controller	—
LS102H	Enclosure Assembly, Hydraulic, 4.5 GPM w/ Cab Controller	—



LS102 - Electric Enclosure



WSE1 - Electric Controller



LS102H - Hydraulic Enclosure with Proportioning Valve



WSE75 - Hydraulic Controller



Anti-Ice Systems MEW

Features

- Available in 1,050 or 1,650 gallon polyethylene tanks for single and tandem axle applications
- High-Density, UV stabilizing, polyethylene tank with 16" manway
- Adjustable spray nozzles accommodate various flow rates
- Manifold type fittings provide simple, leak-free connections
- 230 GPM pump, with stainless steel liner
- 3-lane stainless steel spray bar with individual, solenoid operated, lane control
- Hydraulic drive
- Can be configured for chassis mount, trailer mount, hook lift or dump stands
- GPS, proportional ground speed controller optional
- Optional powder coated or galvanized leg stands with front and side rollers, gas engine drive, dump tailgate latch
- Call for Quote



In-Bed Anti-Ice Systems

6196335 for 6' beds, 6198335 for 8' beds

- 2" hitch mounted liquid spray system
- 335 gallon poly reservoir/bladder for 6' (#6196335) or 8' (#6198335) pick-up bed/flat bed with built-in tie points
- 6 gallons per minute diaphragm pump dispenses up to 50 gallons per lane mile
- 12 VDC, 28 amps max, rear quick connect harness
- In-cab on/off control, standard. Pressure switch activates pump on demand
- Quick Detach PVC spray bar
- Stainless steel pump cover w/ LED license plate light
- · Light weight, reinforced polymer reservoir rolls-up for bulkhead storage
- Optional: 3/8"x50' hose reel with adjustable hand-held spray nozzle for side walks, bus shelters and hard to reach areas.
- Quick and simple, one-person installation with hitch pin.
- · Lightweight and better visibility than fixed tank systems





335 gal. poly bladder

adjustable spray nozzle - pressure switch activates pump on demand

PART NO. DESCRIPTION

	6196335 6198335 6190000 6191000	In-Bed Liquid Spray System for 6ft. Beds In-Bed Liquid Spray System for 8ft. Beds System without Reservoir Optional Hose Reel with Adjustable Spray Nozzle
DumperDogge Buyers	Ż,	

THE ALL NEW

Replacement Tailgate Spreaders

1-Ton/Super-Duty Dump Bodies

Spread Material: bulk salt, salt & sand mix **Feed Mechanism:** dual flight auger and breaker bar with mixing tines

Power Source: electric or hydraulic

- Replaces standard dump tailgates
- Ideal for dump bodies with low ground clearance
- 304 Stainless Steel
- Material spread up to 25'
- Center or Driver Side Discharge Models
- Electric or Direct Hydraulic Drive Models
- 6" diameter auger
- Hinged, full-length trough for easy clean out
- 18" Poly spinner
- Anti-flow plate
- Lifting loop for ease of installation
- Mounting kit Included to fit multiple dump body configurations
- See additional specs and individual part number on page 42



6" dia. auger and screen

SaltDogg

Spread Material: bulk salt, salt & sand mix **Feed Mechanism:** dual flight auger and breaker bar with mixing tines

Power Source: electric

- 304 stainless steel body
- Material spread up to 25'
- Two 12 VDC direct drive motors (3/4 HP for auger, 1/2 HP for spinner)
- Auger (5" 0.D. x 2.4" I.D. x 20"L) with mixing tines
- Hinged 14" poly spinner
- · See additional specs and individual part number on page 42







3016934 - Heavy Duty Variable Speed Controller

WB101G & WB201G NEW DESIGN

Spread Material: ice melt, bagged salt

Feed Mechanism: flowgate

- Spread range up to 24 ft.
- · Fully-welded frame
- 1.5 cubic feet poly hopper, 100 lbs
- 13" pneumatic tires with solid axle
- Flow regulator with solid control linkage
- 3-flap adjustable poly deflectors
- Fixed rear deflector
- Hopper screen
- Rain cover
- · Commercial grade alloy gears in enclosed gearbox
- Grease fitting on gearbox
- · See additional specs and individual part number on page 40

New enclosed gear box

WB201G stainless steel frame

SaltD

WB400

steel frame ENCLOSED GEAR BO

WB101G

NEW

SaltDog

WB400

Spread Material: ice melt, bagged salt Feed Mechanism: agitator

- 44" wide drop spreader is ideal for sidewalks and areas near sensitive foliage
- 2.5 cu. ft. poly hopper with 200 lb. capacity
- Stainless steel agitator and trough
- 90% assembled
- Stainless steel main frame, discharge, auger and shaft assembly
- Nylon bushings for smooth action
- Large 13" pneumatic tires
- · Solid control linkage for discharge adjustment, and metal screen to prevent material jamming
- Plastic rain cover
- · See additional specs and individual part number on page 41





9031100

Poly Salt Boxes

- Durable, corrosion free construction
- Double panel, sloped lid with integral hasp
- Hand holds for ease of carrying
- Fork lift slots

- Stackable (9031100)
- 9031100: 36"W x 24"D x 30"H
- 9031105: 36"W x 24"D x 20"H
- (Ships UPS)
- 9031110: Salt Scoop



44" Light Bar Kits

- 8891144: 44" LED Light Bar Kit (Includes (2) Red LED Round STT lights, (2) Amber LED Round Strobe lights, (3) Red LED Round Marker lights, Wire Harness, (2) LED Load Equalizers and Lightbar)
- 8891145: 44" LED Light Bar Kit (Includes (2) Red LED Oval STT lights, (2) Amber LED Oval Strobe lights, (3) Red LED Round Marker lights, Wire Harness, (2) LED Load Equalizers and Lightbar)

8891144 Light Bar Kit



...

8891150 Lightbar Kit

66" Light Bar Kits

- 8891150: 66" LED Light Bar Kit (Includes (2) Red LED Oval STT lights, (2) Amber LED Oval Strobe lights, (3) .75" Red LED Round Marker lights, Wire Harness, (2) LED Load Equalizers & Lightbar)
- 8891166: 66" LED Light Bar Kit (Includes (2) Red LED Round STT lights, (2) Clear LED Round Back-Up lights, (2) Amber LED Round Strobe lights, (3) Red LED Round Marker lights, Wire Harness, (2) LED Load Equalizers and Lightbar)
- 8891167: 66" LED Light Bar Kit (Includes (4) Red LED Round STT lights, (2) Amber LED Round Strobe lights, (3) Red LED Round Marker lights, Wire Harness, (2) LED Load Equalizers and Lightbar)
- 8891168: 66" LED Light Bar Kit (Includes (2) Red LED Oval STT lights, (2) Clear LED Oval Back-Up lights, (2) Amber LED Oval Strobe lights, (3) Red LED Round Marker lights, Wire Harness. (2) LED Load Equalizers and Lightbar)
- 8891169: 66" LED Light Bar Kit (Includes (4) Red LED Oval STT lights, (2) Amber LED Oval Strobe lights, (3) Red LED Round Marker lights, Wire Harness, (2) LED Load Equalizers and Lightbar)



77" Light Bar Kits

- 8891144: 77" LED Light Bar Kit (Includes (2) Red LED Oval STT lights, (2) Amber LED Oval Strobe lights, (2) Clear LED Oval Back-Up lights, (3) .75" Red LED Round Marker lights, Wire Harness, (2) LED Load Equalizers & Lightbar)
- 8891145: 77" LED Light Bar Kit (Includes (4) Red LED Oval STT lights, (2) Amber LED Oval Strobe lights, (3) .75" Red LED Round Marker lights, Wire Harness, (2) LED Load Equalizers & Lightbar)



8891178 Lightbar Kit

Light Options For Spreaders See more at www.buyersproducts.com/electrical-lighting





1492110 - 5" 12V-24V, Clear, 54 LED's, .3 Amps, 375 Lumens





1492115 - 5" 12V-24V, Clear, 6 LED's, 1.5 Amps, 1350 Lumens

1492117 - 4.3" 12V-24V, Clear,



1492116 - 5" 12V-24V, Amber, Π 6 LED's, 1.5 Amps, 1350 Lumens



5 LED's, 1.2 Amps, 1050 Lumens **Driveway**

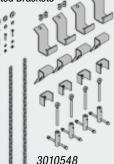
Markers

- 5/16" x 48"
- · Pencil end for easy staking
- Rounded end resists splintering
- 1308600: Orange Markers



Tie Down Kit

- Part No. 3010548
- · Heavy-Duty Chain & Turn Buckle Tie Down Kit
- Zinc Plated Hardware
- Powder Coated Brackets



for 6-16 cu. yd. Municipal Spreaders

Dump Body Tailgate Lock Kit

• Part No. 3008560

- 3" Structural Steel Channel
- 1.25" Pins
- Black Powder Coat Finish



PART NUMBER	CAPACITY	SIDE	WIDTH	LENGTH Overall	HOPPER Length	FEED MECHANISM					
	MDS PGS 4-5										
933093648	6.4 cu. yds.	53"	96"	111"	108"	30.25"W Conveyor with 1/2" Bars					
933103648	7.2 cu. yds.	53"	96"	123"	120"	30.25"W Conveyor with 1/2" Bars					
933113648	8.0 cu. yds.	53"	96"	135"	132"	30.25"W Conveyor with 1/2" Bars					
933123648	8.8 cu. yds.	53"	96"	147"	144"	30.25"W Conveyor with 1/2" Bars					
933133648	9.6 cu. yds.	53"	96"	159"	156"	30.25"W Conveyor with 1/2" Bars					
933143648	10.4 cu. yds.	53"	96"	170"	168"	30.25"W Conveyor with 1/2" Bars					
933153648	11.2 cu. yds.	53"	96"	182"	180"	30.25"W Conveyor with 1/2" Bars					

PART NUMBER	CAPACITY	HEIGHT	WIDTH	LENGTH Overall	HOPPER Length	FEED MECHANISM			
WALK BEHINDS PG 37									
WB101G	1.5 cu.ft/ 100 lb.	31.5"	26.5"	22.5"	19"	Gravity Feed with Agitator			
WB201G	1.5 cu.ft/ 100 lb.	31.5"	26.5"	22.5"	19"	Gravity Feed with Agitator			
WB400	2.5 cu.ft/ 200 lb.	35"	44"	18.3"	43.1"	Gravity Feed			

PART NUMBER	CAPACITY	HEIGHT	WIDTH	LENGTH OVERALL	HOPPER Length	FEED MECHANISM				
ELECTRIC TAILGATE PGS 6-11										
TGSUV1B	4.4 cu ft.	40.5"	22.5"	21"	19"	manual open/close gate w/ gravity feed				
TGSUVPROA	4.4 cu. ft.	40.5"	22.5"	21"	19"	gravity feed w/vertical 12 VDC auger assist				
TGS01B	8 cu. ft.	45.7"	29.7"	26"	26"	gravity feed w/vertical 12 VDC auger assist				
TGS02	3.0 cu. ft.	31.5"	30.9"	30"	18.3"	Horizontal Auger Feed				
TGS03	8 cu. ft.	45"	38"	38"	28"	Horizontal Auger Feed				
TGS03RED	8 cu. ft.	45"	38"	38"	28"	Horizontal Auger Feed				
TGS03YEL	8 cu. ft.	45"	38"	38"	28"	Horizontal Auger Feed				
TGS05B	10.79 cu ft.	40.1"	54.3"	52.25"	23"	gravity feed w/vertical 12 VDC auger assist				
TGS06	10 cu. ft.	40"	63"	52"	26.9"	manual open/close gate w/ gravity feed				
TGS07	11 cu. ft.	46"	53"	51"	26"	Horizontal Auger Feed				
TGS07RED	11 cu. ft.	46"	53"	51"	26"	Horizontal Auger Feed				
TGS07YEL	11 cu. ft.	46"	53"	51"	26"	Horizontal Auger Feed				

PART NUMBER	CAPACITY	HEIGHT	WIDTH	LENGTH OVERALL	HOPPER LENGTH	FEED MECHANISM
	E	LECTR	IC DRI	VE PG	S 12-2 ⁻	
SHPE0750	0.75 cu. yds.	28"	48"	63.2"	53"	2.5" Stainless Steel Auger & Trough
SHPE0750X	0.75 cu. yds.	28"	48"	66.7"	53"	2.5" Stainless Steel Auger & Trough
SHPE1000	1.0 cu. yds	34"	48"	82.1"	68"	2.5" Stainless Steel Auger & Trough
SHPE1000X	1.0 cu. yds	34"	48"	82.1	68"	2.5" Stainless Steel Auger & Trough
SHPE1500	1.5 cu. yds.	38"	50.5"	99.7"	87.3"	2.5" Stainless Steel Auger & Trough
SHPE1500X	1.5 cu. yds.	38"	50.5"	103.1"	87.3"	2.5" Stainless Steel Auger & Trough
SHPE1500RED	1.5 cu. yds.	38"	50.5"	99.7"	87.3"	2.5" Stainless Steel Auger & Trough
SHPE1500XRED	1.5 cu. yds.	38"	50.5"	99.7"	87.3"	2.5" Stainless Steel Auger & Trough
SHPE1500YEL	1.5 cu. yds.	38"	50.5"	99.7"	87.3"	2.5" Stainless Steel Auger & Trough
SHPE1500XYEL	1.5 cu. yds.	38"	50.5"	99.7"	87.3"	2.5" Stainless Steel Auger & Trough
SHPE2000	2 cu. yds.	40"	47.8"	100"	96"	2.5" Stainless Steel Auger & Trough
SHPE2000X	2 cu. yds.	40"	47.8"	103.3"	96"	2.5" Stainless Steel Auger & Trough
SHPE2000RED	2 cu. yds.	40"	47.8"	100"	96"	2.5" Stainless Steel Auger & Trough
SHPE2000XRED	2 cu. yds.	40"	47.8"	100"	96"	2.5" Stainless Steel Auger & Trough
SHPE2000YEL	2 cu. yds.	40"	47.8"	100"	96"	2.5" Stainless Steel Auger & Trough
SHPE2000XYEL	2 cu. yds.	40"	47.8"	100"	96"	2.5" Stainless Steel Auger & Trough
SHPE2500	2.5 cu. yds.	44.3"	48"	124.8"	114.2"	5.25" Steel Auger, Stainless Steel Trough
SHPE2500CH	2.5 cu. yds.	44.3"	48"	124.8"	114.2"	12"W Conveyer Chain
SHPE3000	3 cu. yds.	52.7"	49.6"	123.7"	114"	6" Steel Auger, Stainless Steel Trough
SHPE3000CH	3 cu. yds.	52.7"	49.6"	123.7"	114"	12"W Conveyor Chain
SHPE4000	4 cu. yds.	43.5"	74"	114.8"	99.5"	5.5" Steel Auger, Stainless Steel Trough
SHPE6000	6 cu. yds.	57"	77"	133.5"	127"	6" Steel Auger, Stainless Steel Trough
1400601SS	2.0 cu. yds.	32.1"	47"	110.8"	96"	12"W Conveyor Chain
1400701SS	1.5 cu. yds.	32.1"	47"	86.8"	72"	12"W Conveyor Chain
PART NUMBER	CAPACITY	HEIGHT	WIDTH	LENGTH OVERALL	HOPPER Length	FEED MECHANISM
		GA	S DRI	VE PG		
1400200SS	1.5 cu. yds.	32.1"	47"	99.7"	72"	12"W Conveyor Chain
1400250SS	1.5 cu. yds.	32.1"	47"	99.7"	72"	12"W Conveyor Chain
1400050	2 cu. yds.	32.1"	47"	100"	96"	12"W Conveyor Chain
	2 cu. yds.	32.1"	47"	100"	96"	12"W Conveyor Chain
1400100			471	100"	96"	12"W Conveyor Chain
1400100 1400050SS	2 cu. yds.	32.1"	47"			
	2 cu. yds. 2 cu. yds.	32.1" 32.1"	47	100"	96"	12"W Conveyor Chain
1400050SS					96" 95.5"	12"W Conveyor Chain 12"W Conveyor Chain
1400050SS 1400100SS	2 cu. yds.	32.1"	47"	100"		
1400050SS 1400100SS 1400400	2 cu. yds. 2 cu. yds.	32.1" 35"	47" 47"	100" 100"	95.5"	12"W Conveyor Chain

PART NUMBER	CAPACITY	HEIGHT	WIDTH	LENGTH Overall	HOPPER Length	FEED MECHANISM
2.5	5 – 3.0 C	U. YD.	CON	/EYOR	MID-	SIZE PG 23
1400455SS	2.5 cu. yds.	38.0"	38.0"	115.9"	96"	14.5"W Conveyor Chain, Gas
1400455SSE	2.5 cu. yds.	38.0"	38.0"	116.5"	96"	14.5"W Conveyor Chain, Electric
1400455SSH	2.5 cu. yds.	38.0"	38.0"	118.8"	96"	14.5"W Conveyor Chain, Hydraulic
1400460SS	2.75 cu. yds.	38.0"	38.0"	127.9"	108"	14.5"W Conveyor Chain, Gas
1400460SSE	2.75 cu. yds.	38.0"	38.0"	128.5"	108"	14.5"W Conveyor Chain, Electric
1400460SSH	2.75 cu. yds.	38.0"	38.0"	130.0"	108"	14.5"W Conveyor Chain, Hydraulic
1400465SS	3.0 cu. yds.	38.0"	38.0"	138.9"	120"	14.5"W Conveyor Chain, Gas
1400465SSE	3.0 cu. yds.	38.0"	38.0"	140.5"	120"	14.5"W Conveyor Chain, Electric
1400465SSH	3.0 cu. yds.	38.0"	38.0"	141.8"	120"	14.5"W Conveyor Chain, Hydraulic

PART NUMBER	CAPACITY	HEIGHT	WIDTH	LENGTH Overall	HOPPER Length	FEED MECHANISM
3.	5 – 5 CU.	YD. (CONVE	YOR N	IUNIC	IPAL PG 24
1400475SS	3.5 cu. yds.	45.5"	70"	115.9"	96"	14.5"W Conveyor Chain, Gas
1400475SSE	3.5 cu. yds.	45.5"	70"	115.9"	96"	14.5"W Conveyor Chain, Electric
1400475SSH	3.5 cu. yds.	45.5"	70"	118.8"	96"	14.5"W Conveyor Chain, Hydraulic
1400500SS	4.0 cu. yds.	45.5"	70"	127.9"	108"	14.5"W Conveyor Chain, Gas
1400500SSE	4.0 cu. yds.	45.5"	70"	127.9"	108"	14.5"W Conveyor Chain, Electric
1400500SSH	4.0 cu. yds.	45.5"	70"	130.0"	108"	14.5"W Conveyor Chain, Hydraulic
1400550SS	4.5 cu. yds.	45.5"	70"	138.9"	120"	14.5"W Conveyor Chain, Gas
1400550SSE	4.5 cu. yds.	45.5"	70"	138.9"	120"	14.5"W Conveyor Chain, Electric
1400550SSH	4.5 cu. yds.	45.5"	70"	141.8"	120"	14.5"W Conveyor Chain, Hydraulic
1400505SS	5.0 cu. yds.	57.5"	70"	138.9"	120"	14.5"W Conveyor Chain, Gas
1400505SSE	5.0 cu. yds.	57.5"	70"	138.9"	120"	14.5"W Conveyor Chain, Electric
1400505SSH	5.0 cu. yds.	57.5"	70"	141.8"	120"	14.5"W Conveyor Chain, Hydraulic
1400560SS	5.0 cu. yds.	50.6"	70"	138.9"	120"	14.5"W Conveyor Chain, Gas
1400560SSE	5.0 cu. yds.	50.6"	70"	138.9"	120"	14.5"W Conveyor Chain, Electric
1400560SSH	5.0 cu. yds.	50.6"	70"	141.8"	120"	14.5"W Conveyor Chain, Hydraulic

PART NUMBER	CAPACITY	HEIGHT	WIDTH	LENGTH Overall	HOPPER Length	FEED MECHANISM			
HYDRAULIC 7 - 10 CU. YD. AUGER MUNI PG 25									
1471056SSH	7 cu. yds.	55.25"	87.7"	84"	120"	7" Hard Surface, Multi Pitch Auger			
1471156SSH	8 cu. yds.	55.25"	87.7"	84"	132"	7" Hard Surface, Multi Pitch Auger			
1471256SSH	9 cu. yds	55.25"	87.7"	84"	144"	7" Hard Surface, Multi Pitch Auger			
1471456SSH	10 cu. Yds	55.25"	87.7"	84"	168"	7" Hard Surface, Multi Pitch Auger			

PART NUMBER	CAPACITY	HEIGHT	WIDTH	LENGTH Overall	HOPPER Length	FEED MECHANISM
HYDR	AULIC 6 -	16 CU	. YD. (CONVE	YOR M	IUNI PGS 26-27
1450657SSH	6 cu. yd.	57"	82"	132"	108"	24"W Conveyor, 50:1 Gearbox ratio
1425657SSH	6 cu. yd.	57"	82"	132"	108"	24"W Conveyor, 25:1 Gearbox ratio
1406657SSH	6 cu. yd.	57"	82"	132"	108"	24"W Conveyor, 6:1 Gearbox ratio
1450757SSH	7 cu. yd.	57"	82"	144"	120"	24"W Conveyor, 50:1 Gearbox ratio
1425757SSH	7 cu. yd.	57"	82"	144"	120"	24"W Conveyor, 25:1 Gearbox ratio
1406757SSH	7 cu. yd.	57"	82"	144"	120"	24"W Conveyor, 6:1 Gearbox ratio
1450863SSH	8 cu. yd.	63"	82"	144"	120"	24"W Conveyor, 50:1 Gearbox ratio
1425863SSH	8 cu. yd.	63"	82"	144"	120"	24"W Conveyor, 25:1 Gearbox ratio
1406863SSH	8 cu. yd.	63"	82"	144"	120"	24"W Conveyor, 6:1 Gearbox ratio
1450969SSH	9 cu. yd.	69"	82"	144"	120"	24"W Conveyor, 50:1 Gearbox ratio
1425969SSH	9 cu. yd.	69"	82"	144"	120"	24"W Conveyor, 25:1 Gearbox ratio
1406969SSH	9 cu. yd.	69"	82"	144"	120"	24"W Conveyor, 6:1 Gearbox ratio
1451057SSH	10 cu. yds.	57"	82"	168"	144"	24"W Conveyor, 50:1 Gearbox ratio
1421057SSH	10 cu. yds.	57"	82"	168"	144"	24"W Conveyor, 25:1 Gearbox ratio
1461057SSH	10 cu. yds.	57"	82"	168"	144"	24"W Conveyor, 6:1 Gearbox ratio
1451163SSH	11 cu. yds.	63"	82"	168"	144"	24"W Conveyor, 50:1 Gearbox ratio
1421163SSH	11 cu. yds.	63"	82"	168"	144"	24"W Conveyor, 25:1 Gearbox ratio
1461163SSH	11 cu. yds.	63"	82"	168"	144"	24"W Conveyor, 6:1 Gearbox ratio
1451369SSH	13 cu. yds.	69"	82"	168"	144"	24"W Conveyor, 50:1 Gearbox ratio
1421369SSH	13 cu. yds.	69"	82"	168"	144"	24"W Conveyor, 25:1 Gearbox ratio
1461369SSH	13 cu. yds.	69"	82"	168"	144"	24"W Conveyor, 6:1 Gearbox ratio
1451257SSH	12 cu. yds.	57"	82"	192"	168"	24"W Conveyor, 50:1 Gearbox ratio
1421257SSH	12 cu. yds.	57"	82"	192"	168"	24"W Conveyor, 25:1 Gearbox ratio
1461257SSH	12 cu. yds.	57"	82"	192"	168"	24"W Conveyor, 6:1 Gearbox ratio
1451363SSH	13 cu. yds.	63"	82"	192"	168"	24"W Conveyor, 50:1 Gearbox ratio
1421363SSH	13 cu. yds.	63"	82"	192"	168"	24"W Conveyor, 25:1 Gearbox ratio
1461363SSH	13 cu. yds.	63"	82"	192"	168"	24"W Conveyor, 6:1 Gearbox ratio
1451469SSH	14 cu. yds	69"	82"	192"	168"	24"W Conveyor, 50:1 Gearbox ratio
1421469SSH	14 cu. yds	69"	82"	192"	168"	24"W Conveyor, 25:1 Gearbox ratio
1461469SSH	14 cu. yds	69"	82"	192"	168"	24"W Conveyor, 6:1 Gearbox ratio

PART NUMBER	CAPACITY	HEIGHT	WIDTH	LENGTH Overall	HOPPER Length	FEED MECHANISM	
ELECTRIC 6 - 8 CU. YD. CONVEYOR MUNI PG 28							
1490757SSE	6 cu. yds.	50"	82"	144"	120"	24"W Conveyor with 3/8" Bars	
1490957SSE	8 cu. yds.	50"	82"	168"	144"	24"W Conveyor with 3/8" Bars	

PART NUMBER	CAPACITY	HEIGHT	WIDTH	LENGTH OVERALL	DROP Position	FEED MECHANISM		
UNDER TAILGATE PGS 29-31								
92440SSA	N/A	31.25"/ 34.25"	96"	25"	stnd	6" Auger w/3/8" flighting, Electric		
92441SSA	N/A	31.25"/ 34.25"	96"	25"	center	6" Auger w/ 3/8" flighting, Electric		
92420A	N/A	31.25"/ 34.25"	96"	18"	stnd	6" Auger w/3/8" flighting, Hydraulic		
92420SSA	N/A	31.25"/ 34.25"	96"	18"	stnd	6" Auger w/3/8" flighting, Hydraulic		
92421SSA	N/A	38.00"/ 41.00"	96"	19"	stnd	6" Auger w/3/8" flighting, Hydraulic		
92422SSA	N/A	38"/ 41"	96"	19"	stnd	6" Auger w/3/8" hard faced flighting, Hydraulic		
92425SSA	N/A	31.25"/ 34.25"	96"	18"	ds	6" Auger w/3/8" flighting, Hydraulic		
92426SSA	N/A	38"/ 41"	96"	19"	ds	6" Auger w/3/8" flighting, Hydraulic		
92427SSA	N/A	38"/ 41"	96"	19"	ds	6" Auger w/3/8" hard faced flighting, Hydraulic		
92428SSA	N/A	31.25"/ 34.25"	96"	18"	stnd	6" Auger w/3/8" flighting, Hydraulic		
92430A	N/A	31.25"/ 34.25"	96"	18"	stnd	6" Auger w/3/8" flighting, 5:1 Gearbox ratio,Hydraulic		
92430SSA	N/A	31.25"/ 34.25"	96"	18"	stnd	6" Auger w/3/8" flighting, 5:1 Gearbox ratio,Hydraulic		
92450SSA	N/A	33.6"/ 36"	96"	19"	ds or ps	9" Auger w/3/8" flighting, Hydraulic		

PART Number	CAPACITY	HEIGHT	WIDTH	LENGTH Overall	DROP Position	FEED MECHANISM	
REPLACEMENT TAILGATE PG 36							
9035100	N/A	37.2- 40.2	84.25- 90.25	N/A	center	6" Auger w/3/8" flighting, Electric	
9035101	N/A	37.2- 40.2	84.25- 90.25	N/A	ds	6" Auger w/3/8" flighting, Electric	
9035102	N/A	35.5- 38.5	84.25- 90.25	N/A	center	6" Auger w/3/8" flighting, Hydraulic	
9035103	N/A	35.5- 38.5	84.25- 90.25	N/A	ds	6" Auger w/3/8" flighting, Hydraulic	
5535000	N/A	36"	73" - 95"	N/A	center	Dual Flight Augers w/Mixing Tines	

THE DOGG DAYS OF WINTER AREYOU READY?

Prepare your fleet. Battle the elements.

With SaltDogg[®] by Buyers' extensive line of Tailgate, V-Box and Walk Behind Spreaders you will be sure to stay one step ahead of the elements. 100 plus spreaders have proven to be tough and reliable enough to represent the SaltDogg name. No matter your application, from SUV, 1/2-ton, 3/4-ton to municipal there is a SaltDogg for you.



DESIGN BUILD DISTRIBUTE SUPPORT





Buyers Products Company 9049 Tyler Blvd. Mentor, OH 44060 440.974.8888 Toll-Free Fax 800.841.8003 www.buyersproducts.com